


HQ Beauty Pro

www.hqbeautycare.com



HQ Beauty Pro Lash Courses

What to expect

Congratulations on deciding on becoming a lash technician. Whether you're learning for fun or for your career you are joining a growing industry in need of quality people that have been trained in the proper application of lash extensions.

There are many elements that can result in a wonderful looking set of lashes compared to a disastrous looking set. HQ Beauty will ensure that each element is explained in theory and demonstrated by example. You will be encouraged to practice what you have been taught and to strive for perfection.

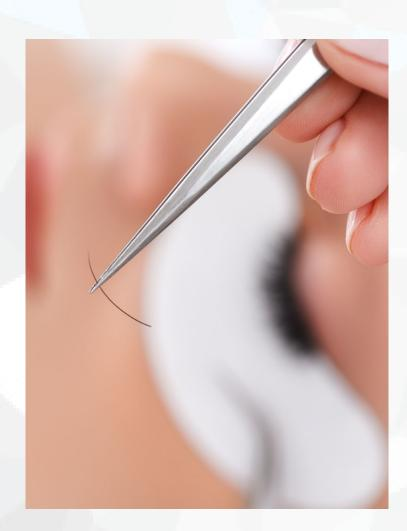
Our personal approach to training makes learning easy. Small groups that encourage cooperation and communication. You will not be rushed through the course and will only move on when you feel comfortable.



Basic Lash Extension Course

Our Basic Lash Extension Course is the foundation of all other lash extension courses. Learning the basics of lash extensions will result in a beautiful set that looks and feels natural, does not fall out prematurely, lasts longer and does not irritate your client's eyes. This course is a must have if you are seriously considering a career as a lash technician. Proper lash application is both an art and a science.

We have extensive training and experience in working with both classic and volume lash extensions. We focus on safety and proper sanitation procedures and pay the utmost attention to health and cleanliness as well as care of lash extensions, and the proper handling of implements and eye the creation of eye shapes.



Classic Lash Kit Includes

- * 6 x Trays of Classic Lashes
- * 3 x Lash Tweezers
- * 2 x 5ml Glue
- * 1 x Remover
- * 1 x Primer
- * 2 x Microspore Tape
- * 10x Pairs of Eye Pads
- * 1 x Crystal
- * 20 x Glue Rings
- * 1 x Pack of Sponge Applicators
- * 1 x Pack of Lash Brushes
- * 1 x Lash Treatment Brush
- * 1 x Set of Practice Tools

Volume Lash Extension Course

Volume Lash Kit Includes

- * 6 x Trays of Volume lashes
- * 3 x Lash Tweezers
- * 2 x 5ml Glue
- * 1 x Remover
- * 1 x Primer
- * 1 x Lash shampoo
- * 1 x Set Lashes Pallet
- * 2 x Microspore Tape
- * 20 x Pairs of Eye Pads
- * 1 x Pack of Glue Rings
- * 1 x Pack of Sponge Applicators
- * 1 x Pack of Lash Brushes
- * 1 x Lash Treatment Brush

Our Volume Lash Extension Course is the next level of lash application. It is designed for technicians who are already comfortable doing basic eyelash extensions and would like to gain skills applying volume onto individual natural lashes.

Many Clients prefer Volume Eyelashes because it allows them to go without refills for longer periods of time. Offering Volume Lash Extensions will also help to increase your clientele.

After completion of our Volume Lash Extension Course you will be confident in creating glamorous and dramatic volume eyelash extensions. You will learn multiple styles and effects as well as bottom eyelash application We will go in depth to cover services for every eye shape, so you will be able to customize results for your clients.



Program & Price

Classic Lash Course

Small Group Class (Max 6 students)

\$1680+GST



Classic Curriculum

- Essential Products & Equipment
- Types of Eyelash Extensions
- Bonding Adhesive/Preparation
- Health & Safety
- Record Keeping & Consultations
- Contraindications
- What to Be Aware Of
- Allergies
- Allergy/Sensitivity to Cyanoacrylates
- Patch Test
- Consultations
- Key Points in Eyelash Extensions Application
- Correct Amount of Adhesive
- Tweezers Types and Skills
- Perfect Isolation
- Lash Extension Pick Up & Glue Pick Up
- Eyelash Extensions Application Procedure
- Eyelash Extensions Application Procedure Steps
- After Care
- Removal Procedure
- Anatomy of an Eye
- Health & Safety Law
- Mentoring Session/In-Fill Procedure
- Practice on Mannequin Head and Live Model



Volume Curriculum

- Which extensions are suitable
- Advanced Volume lash pick up
- Correct amount of adhesive
- How to achieve volume Look
- Correct volume lash fan picks up
- Styling secrets
- Key points in Volume application
- How to do in fills
- After-care of Volume Lashes
- Tips and tricks
- Marketing
- Practice on live models
- Mentoring and continuous support

Volume Lash Course

Small Group Class (maximum 6 students)

\$1680+GST

Schedule

Class times for both the Classic lash and Volume lash courses are the same.

DAY ONE CLASS TIMES

10:00 ~ 16:30 (30-minute break from 13:00 to 13:30)


Day one is spent on theory

DAY TWO CLASS TIMES

- 10:00 ~ 12:00 Practising
- 12:30 ~ 16:00 Live Model
- 16:00 ~ 16:30 Question and Answer

REQUIREMENTS

- You must arrange your own live model.
- You must have spectacles or contact lenses if you use them due to the close up and detailed nature of lash application.



Pay Online

Make your deposit at

https://www.hqbeautycare.com/lash-extension-courses

Bank E-transfer hailan@hqbeautycare.com

After you have made the payment, please send a confirmation to:

hailan@hqbeautycare.com

We also accept major Credit Cards and Debit as payment

All our courses require a deposit at the time of registration and booking. Cancellation Refunds will not be returned less then 10 days before the course begins. Full payment must be made on first day of the course. Please contact us if you require a payment plan.